Collaborative Institutional Training Initiative (CITI) Program Instructions on Navigating CITI Program

❖ If you have any questions or need any assistance, please call the IRB (562-985-8147) and IRB@csulb.edu

Table of Contents

Section 1: New User Registration	
Registering as a New User	
Section 2: Accessing Key Courses	
How to Access Key Courses	
Section 3: Linking CITI Account to IRBNet	

Section 1: New User Registration

Registering as a New User

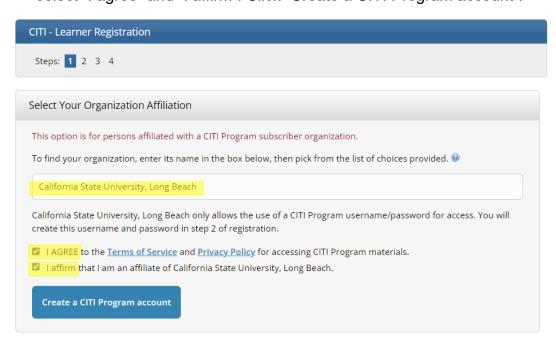
1. Click "Register" at https://www.citiprogram.org



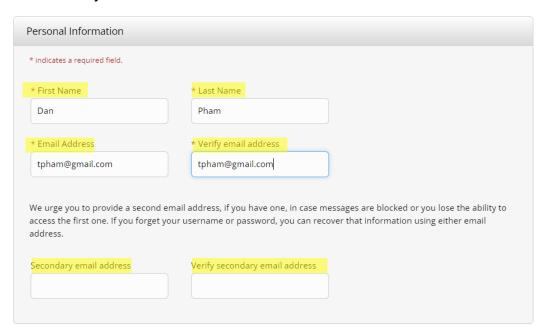
2. Click "Select Your Organization Affiliation".



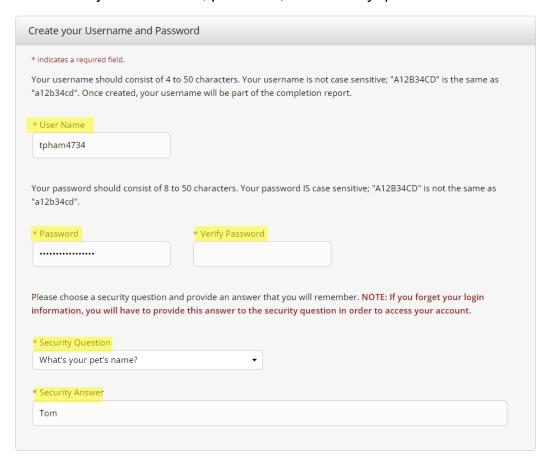
3. Please enter California State University, Long Beach as the organization. Then, select "I agree" and "I affirm". Click "Create a CITI Program account".



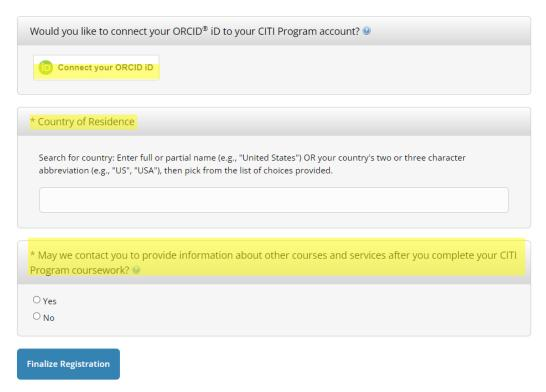
4. Provide your name and email address.



5. Provide your username, password, and security question/answer.



6. If applicable, you have the option to connect your ORCID ID. Provide your "Country of Residence" and answer the prompt. Click "Finalize Registration". A verification email will be sent to your email, and you will need to click on the activation link.



Section 2: Accessing Key Courses

- For students, please complete either Social & Behavioral Research Basic/Refresher OR Biomedical Research – Basic/Refresher
- For faculty advisors, please complete either Social & Behavioral Research Basic/Refresher OR Biomedical Research Basic/Refresher.

Alternatively, you may complete an accelerated course in either Faculty Advisors and Mentors (Biomedical Research) OR Faculty Advisors and Mentors (Social & Behavioral Research).

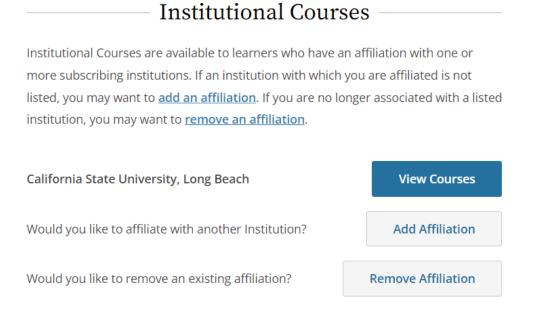
❖ Biomedical Responsible Conduct of Research and Social & Behavioral Responsible Conduct of Research do not fulfill the requirement.

How to Access Key Courses

1. Login to your CITI account. Click "Courses".



2. Under Institutional Courses, click "View Courses".



3. Scroll all the way down. Click "Add a Course".

Learner Tools for California State University, Long Beach

- Add a Course
- · Remove a Course
- <u>View Previously Completed Coursework</u>
- Update Institution Profile
- View Instructions Page
- Remove Affiliation
- 4. You will be provided with a series of enrollment questions. Please select the option that is applicable.

Under question #1, **students** are advised to select either option #1 or option #2. **Faculty advisors** are advised to select option #1, option #2, option #5, or option #6.

Question 1

Human Subjects Research

Please choose one learner group below based on your role and the type of human subjects activities you will conduct. You will be enrolled in the Basic Course for that group.

Biomedical Research Investigators: Choose this group to satisfy CITI training requirements for Investigators and staff involved primarily in Biomedical research with human subjects.

Social & Behavioral Research Investigators: Choose this group to satisfy CITI training requirements for Investigators and staff involved primarily in Social and Behavioral research with human subjects.

IRB Members: This Basic Course is appropriate for IRB or Ethics Committee members.

Institutional/Signatory Official

Faculty Advisors and Mentors (Biomedical Research)

Faculty Advisors and Mentors (Social & Behavioral Research)

Not at this time.

5. Answer the remaining questions as they relate to the study you are conducting. Once you have completed enrollment questions, click "Submit".



6. The enrolled courses will now be displayed whenever you click "View Courses" under the "My Courses" tab.

Institutional Courses

Institutional Courses are available to learners who have an affiliation with one or more subscribing institutions. If an institution with which you are affiliated is not listed, you may want to <u>add an affiliation</u>. If you are no longer associated with a listed institution, you may want to <u>remove an affiliation</u>.

California State University, Long Beach

View Courses

Would you like to affiliate with another Institution?

Add Affiliation

Would you like to remove an existing affiliation?

Remove Affiliation

Section 3: Linking CITI Account to IRBNet

1. Login to IRBNet using your username and password. Click on "**User Profile**" in the top-right corner.



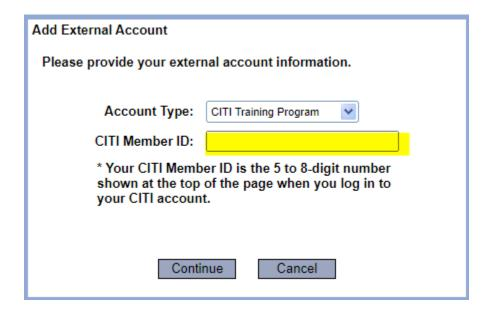
2. Go to "External Accounts." This section is where you will be specifically linking your CITI account to IRBNet. Click "Add an External Account."

External Accounts

You can add your accounts from other organizations such as CITI to your IRBNet profile. Once you add an external account to your IRBNet profile, then external information such as training records can be automatically available to you in IRBNet.

Add an External Account

3. Provide your CITI Member ID # into the pop-up menu.



4. Your CITI Member ID # is located on the top-right corner of your CITI account. NOTE: Please do not use your Record ID.



Social & Behavioral Research - Basic/Refresher

Name Stage Completion Date Expiration Date Record D

Trong Pham 2 - Refresher Course 15-Jun-2023 15-Jun-2026 56446406

5. Select "Continue." A verification email will be sent to your CSULB email address. Please allow up to 24 hours for the verification email to arrive.

Once you receive the verification email, click the verification link and you are all set.