# Launching CHHS Data Culture



Rachel Wiedemann

Becky Nash

Natalie McGlocklin

Jennifer Ostergren

#### CHHS SNAPSHOT

- 2 Schools and 10 Departments
- 28 Undergraduate Degree Options
- 20 Undergraduate Minors and Certificates
- 26 Graduate Degree Options
  - 9 Graduate Certificates
- 2 Doctoral Programs
- 18 Different Accrediting Bodies
- 10 Degrees and Certificates Offered through CCPE
- 19 Centers, Clinics, and Community-Based Programs

Health

\_\_\_\_

**Human Services** 

**CHHS Faculty Survey** 

**CHHS Data Coordinator** 

**CHHS-Wide Data Training** 

#### Data Fellow Drops

- CHHS Student Success Committee
- CHHS Educational Policy Committee (EPC)

**Next Steps** 

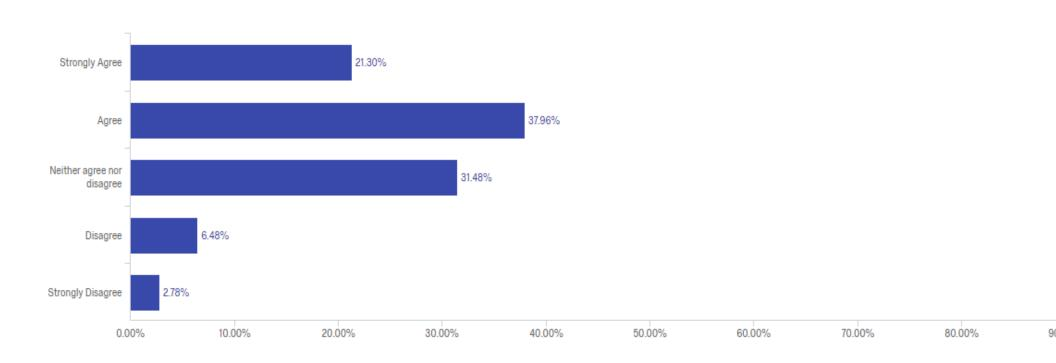
## CHHS Faculty Survey



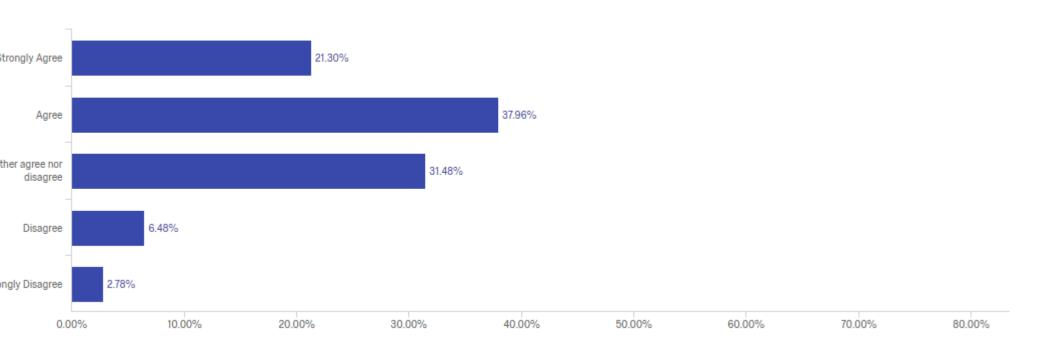
## How do you define student success....



# First-time freshman in my program graduate in 4-years....



# is important for first-time freshman to graduate in years....



# Barriers to meeting CSU's NEW 2025 graduation rates.....



## CHHS Data Coordinator



#### Natalie Mco Data Fe



#### **NEW:** CHHS Data Coordinator

Prepare student and faculty related data reports in a way that is useful and reliable

Identify gaps in our data needs and research solutions

Answer specific college leadership team questions relating to students, faculty, research, budget, and curriculum

Communicate with all levels of our college regarding data support services, databases, and other reports available to them

Track, analyze, display, and disseminate CHHS <u>student success markers</u>, such as time to degree metrics, bottleneck courses, and advising intervention

Tracking, analyze, display, and disseminate CHHS <u>faculty success markers</u>, such as research, grants, and award activities

/hat is our Tenure Track
Faculty Density by
program?

#### When the Dean asks...

What are the instructional costs associated with each program?

How many students do we serve?

How much money do we spend on non-major courses?

# CHHS-Wide Data Training





## CHHS-Wide Data Training

- EAB Training
- CSLink Training
- CSU Dashboard Training xs 3
- Tableau TBD











## What works, and maybe what doesn't



## CHHS Data Fellow Drops



## CHHS Education Policy Committee (EF

#### Rachel Wiedemann:

**Data Fellow** 



• NEW: CHHS adds Advisor consultant to the

#### Becky N Data Fe



## **NEW:** CHHS Student Success Committee

#### Proposal For the establishment of a CHHS Ad Hoc Committee Graduation Initiative 2025 Task Force

The Task Force (comprised of 8-10 members) will be charged with developing recommendations for CHHS policies and directives regarding the CHHS Graduation Initiative 2025. The Task Force will serve as an advisory committee to CHHS and the Dean's suite in matters concerning CHHS undergraduate student success.

#### The Task Force will:

- Recommend CHHS goals and priorities relative to CHHS Graduation Initiative 2025 Goals, including recommendations in the areas of Curriculum, Faculty, Preparation for Post-Graduation Student Success targeting overall students success and the following CHHS 2025 Graduation Initiative targets:
  - a. the four year freshman graduation rate improved to 39%, and
  - b. the two year transfer graduation rate improved to 45%
- Develop recommendations regarding improvements to the first year experience of CHHS students
- Identify current student barriers for timely graduation and develop recommendations for overcoming identified barriers
- 4) Recommend funding needs relative to Student Success Funds (SEF): Part 1 proposals
- Assist Departments/Schools and the Dean's office in the pursuit of the above recommendations.

- Student Members
- Advising Member
- CHHS Data Fellow Member
- Faculty Members

## Updates: Student Success Committee

#### Action Items for Student Success Committee

- Create a student survey to better meet student curriculum needs. Questions elicit responses from our students to:
  - a) Identify problems in keeping students from 4-year graduation
  - b) Identify advantages/benefits that keep students on track for 4-year graduation
  - c) Student's opinions on ideal length to graduation... to name a few

This survey will provide both quantitative and qualitative responses so that we can target problem and success areas with 4-year graduation rates. By identifying the barriers and advantages of students within our departments, we can then create/gear curriculum to the needs of our students.

- Determining the types of data needed per department/school geared toward student success...
- 2. More to come in the Fall as we continue with our newly created Student Success Committee

# Next Steps



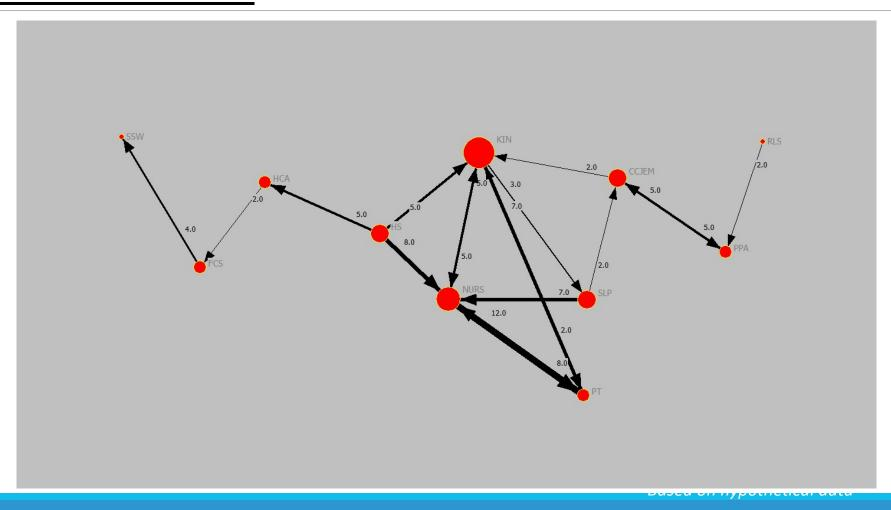
#### INET Data atrix

ciogram is a phic resentation of social links that erson has, using a phic display that is interpersonal ationships in a up situation.

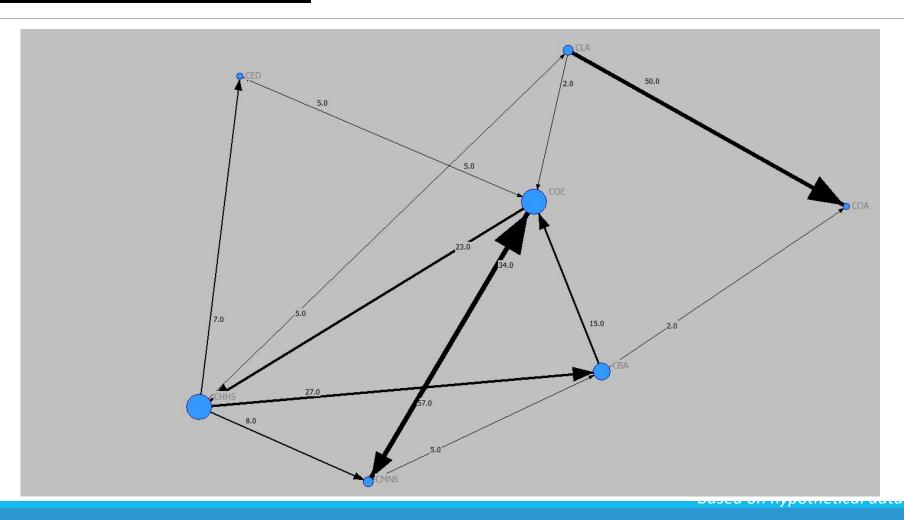
## UNDERSTANDING FLOV PROPOSED ANALYSIS USING SOCIOGRAN

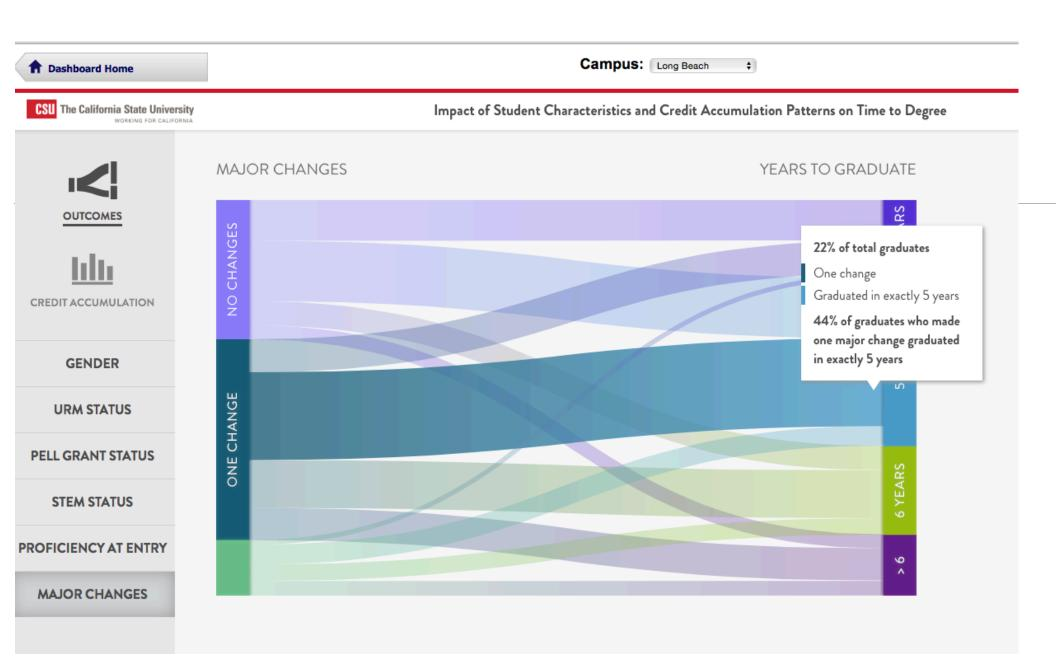
[☐] Symme													Symmetrize as you to
200000000000000000000000000000000000000		1	2	3	4	5	6	7	8	9	10	11	
		SLP	CCJEM	FCS	HCA	HS	KIN	NURS	PT	PPA	RLS	SSW	Use row column 0
1	SLP	70	2	0	0	0	0	7	0	0	0	0	labels
2	CCJEM	0	90	0	0	0	2	0	0	5	0	0	
3	FCS	0	0	65	0	0	0	0	0	0	0	4	
4	HCA	0	0	2	34	0	0	0	0	0	0	0	
5	HS	0	0	0	5	40	5	8	0	0	0	0	
6	KIN	3	0	0	0	0	35	5	7	0	0	0	
7	NURS	0	0	0	0	0	5	7	12	0	0	0	
8	PT	0	0	0	0	0	2	8	27	0	0	0	
9	PPA	0	5	0	0	0	0	0	0	15	0	0	
10	RLS	0	0	0	0	0	0	0	0	2	34	0	
11	SSW	0	0	0	0	0	0	0	0	0	0	105	

## HYPOTHETICAL: WITHIN COLLEGE FLOW



#### HYPOTHETICAL: BETWEEN COLLEGE FLOW





#### **CHHS Mini Data Fellows**

- Department-Level Individualized Training
  - Coming Fall 2017

**Graduate Student Success Committee**